



Every since i went to my first rodeo when I was 4, I told myself I was going to ride a bull. I look foward to doing that after I graduate. So therefore I made a collage.





This is my Rotoscope photo. On photoshop I used a blur filter. It kind of turned into a cartoon.



IN PHOTOS LIKE THIS ALL YOU NEED TO DO IS EDIT YOUR FILTER. I USED THE SKETCH FILTER. THIS IS A PICTURE OF ME AND MY NEPHEW.

Skekches



# Country In this photo I cut this image into a word that describes my faimly..

COUNTRY



# Peleted Background





This is a photo of my middle sisters wedding. I had to select the back-ground and delete the edges.

# Photo in movement.



In this photo i used a filter to make it look like it was blur and in motion.







Shadow
This photo I had to delete
the background and shade
my shadow.





Picture in a Shape

I did this photo for my dad because he has cancer. I used the paw design because he loves clemson and this picture has a orange tint to it.

# ALL THAT WAS DONE IN THIS PHOTO IS THAT I DARKENED IT.







### **PUZZLE**




In this pot is my mom, 2 sisters, and I. I choose to use this one as my puzzle photo because we always end up coming back together no matter what. In this photo we used alot of tools.



PUZZIF


This is a photo of my, my mom, two sisters, and my moms friend at a concert..







In this photo I design my logo coustom. I love to fish and hunt so I conjoined them and came up with hunt the fish.

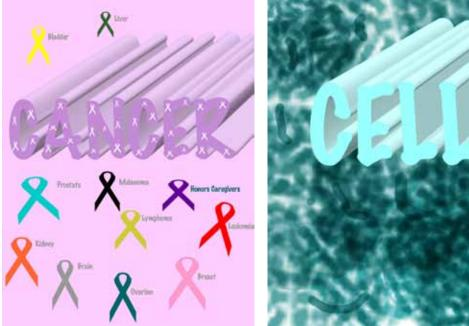
## V-FROG





I loved the way this background has a texture. I liked how I could change the background and texture for each thing my magic wand selected..






These are my 3-P logo designs. SOUTHERN represents me, CANCER represents my dad thats fighting for cancer, and CELL was just a cool background that I created.


### Cartoon Photo





In this photo I used a picture I took in this class because I figured I could actually make my highlights pop out of my hair color.





In this photo we were asked to clone 2 noses, extra teeth, and a extra eye. I laugh everytime I look at this photo.

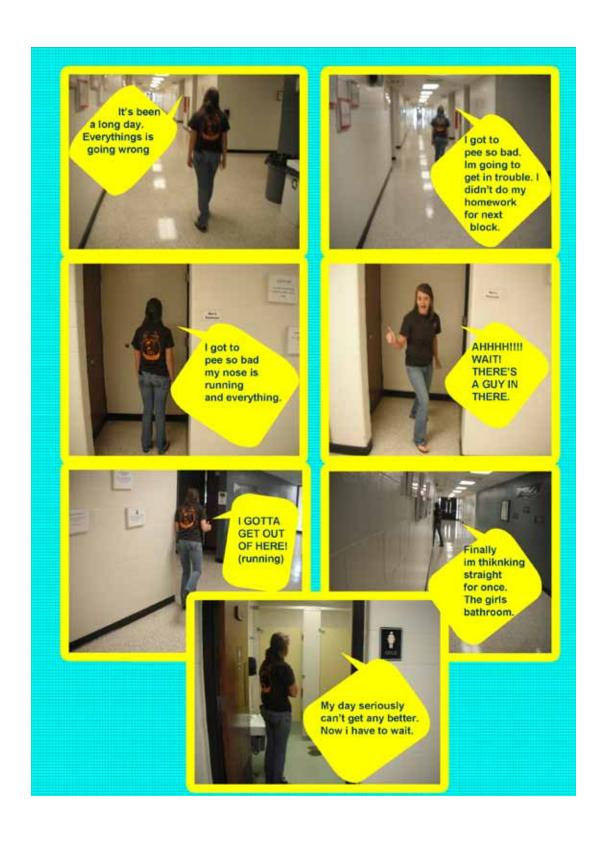


### I do not like to wear makeup so I wonder if I did what would it look like now i can see by using several diffrent skills and tools.

### YOU ARE WHAT YOU EAT



I used the cropping tool and the crase took most for this project.



My story board tells a story about a girl having a bad day. And it describes it in little bubbles.




This story board was about a day at school. I was leaving school to go home. It just shows me getting on and off the bus. I had to design a background for this photo story board also.

Lyrics



### I CAN TAKE IT FROM THERE LYRICS COMBINED BY USING A ONLINE WEBSITE

#### **MAGAZINE COVER**



I PLAYED SOFTBALL FOR 2 YEARS THIS IS WHY I CHOOSE TO Make my magazine cover a softball page.



Email-toot29014@yahoo.com Blog site-tabathabagley1994